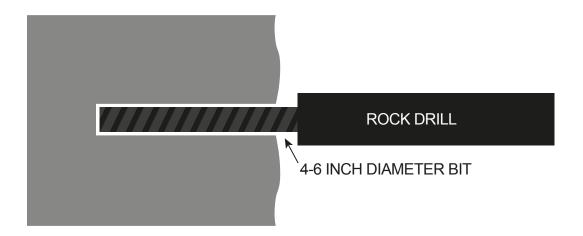


WORLD CLASS WATER SEALING SOLUTIONS

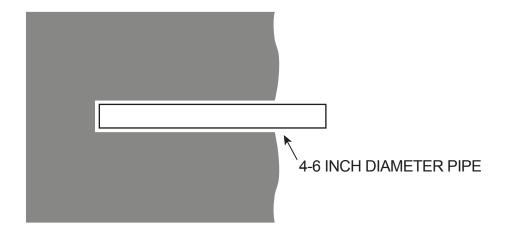
TECHNICAL DRAWING:

DE-GAS PIPE ANNULUS GROUT (MINING) WITH HYPERFLEX

1: Drill hole.



2: Insert pipe into hole.



CALL: 724.625.4550

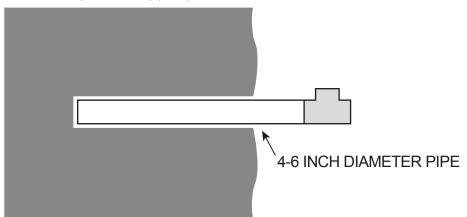


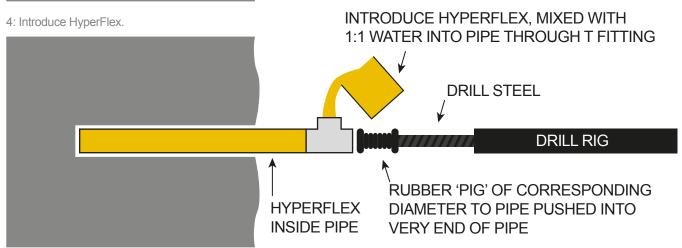
WORLD CLASS WATER SEALING SOLUTIONS

TECHNICAL DRAWING:

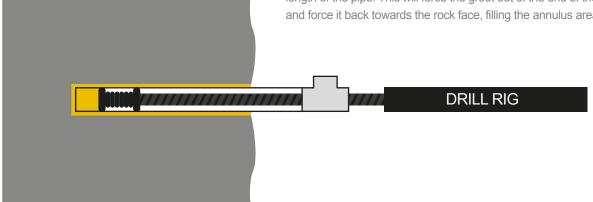
DE-GAS PIPE ANNULUS GROUT (MINING) WITH HYPERFLEX

3: Attach T adapter to end of pipe. Open T valve.





5: Using a drill rig with a 'Pig' of corresponding diameter attached to the end of the drill steel, push the pig forward the entire length of the pipe. This will force the grout out of the end of the pipe and force it back towards the rock face, filling the annulus area.



CALL: 724.625.4550